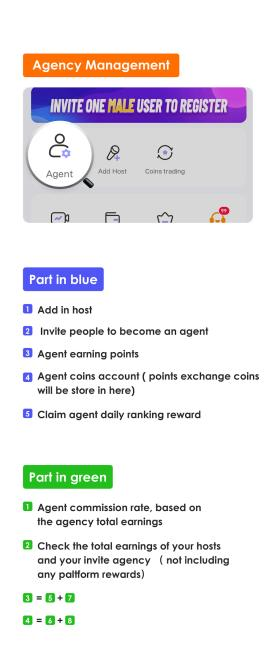
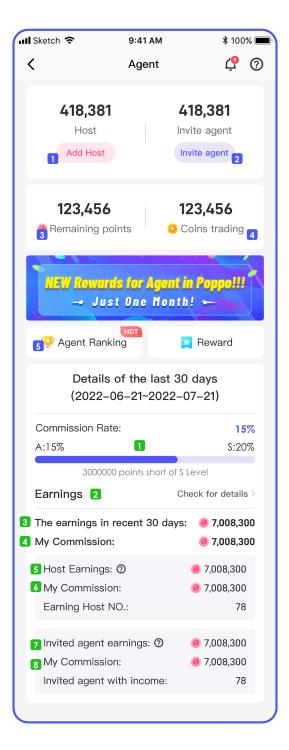
# **Agent Guide - English**

# 1. Agency Management General Section





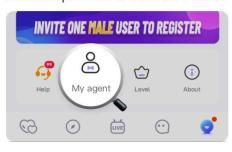
# 2. Host Recruiting Process

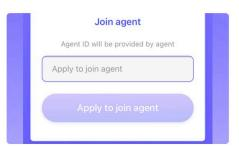
### Method 1: A host joins an agency

#### Process:

- 1. Host needs to click "My agent" under "Home Page"
- 2. Key in the agent ID to join the agency

Detailed pictures are shown below:





### Method 2: Agent invites hosts to join agency

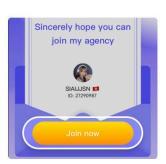
#### Process:

- 1. Agent needs to click "Add Host" under "Home Page"
- 2. Key in host ID and host code No.xxx (provided by host side), and then send an invitation
- 3. After the host confirms the invitation, the host will be added to agency.

Detailed pictures are shown below:









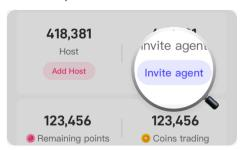
Caution: **Do not** send a "join agency" invitation to a host you **do not know**, a serious penalty applies once such spamming behavior is found.

# 3. Invite Agent

#### Process:

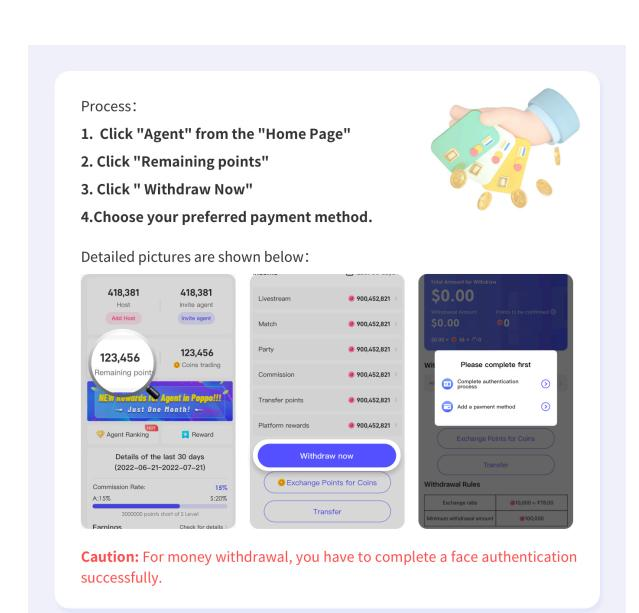
- 1. Click "Agent" from the "Home Page"
- 2. Click "invite" on the top right of the screen under "Invite-Agent"
- 3. Click "COPY" and send the link to your Invite-Agent
- 4. Invite-agent then can open the link and fill up the registration form to become an agent.

Detailed pictures are shown below:



**Caution:** After submitted, the verification will be performed by Poppo staff manually, if there is no issue found, the Invite-Agent request then can be approved.

### 4. Withdraw Process



# 5. Coins exchange and purchase

Coins Exchange function ► CLICK HERE >>
Agent recharge ► CLICK HERE >>